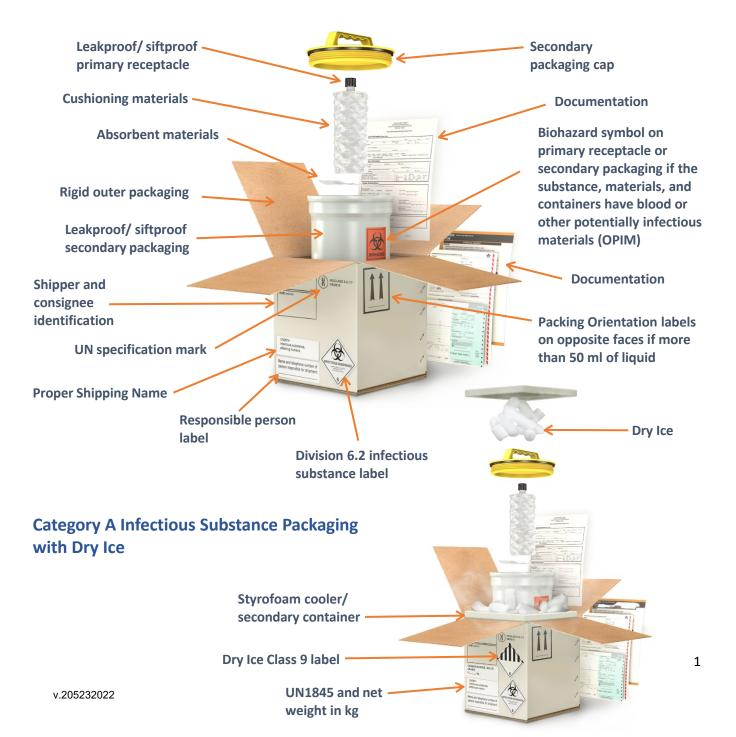


## Step 3: Packing Category A and B and Exempt Human and Exempt Animal Specimens Job Aid

Use the pages below as a reference for packing Category A, B, and Exempt Specimens.

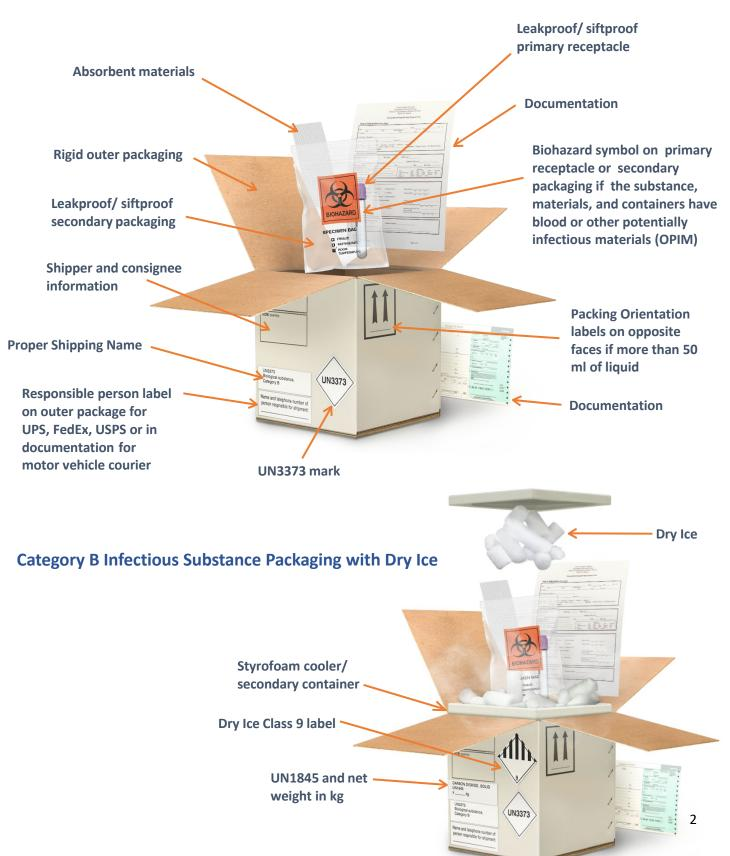
### **Category A Infectious Substance Packaging**

**NOTE**: The packaging is the same for both types (UN 2814 and UN2900) of Category A packaging, only the UN mark and Proper Shipping Names change. The shipper and consignee address label can be placed on top of the box, if there is not enough space available on one side. UN hazard labels should not overlap one another.



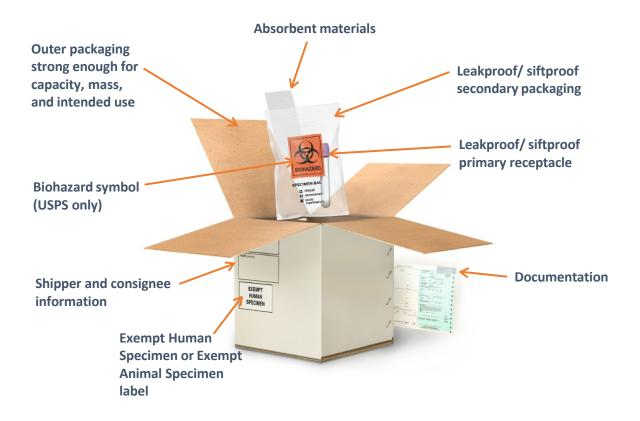
#### **Category B Infectious Substance Packaging**

**NOTE**: The shipper and consignee address label can be placed on top of the box, if there is not enough space available on one side. UN hazard labels should not overlap one another. A cylinder or biobag can be used as the secondary container.



#### **Exempt Human Specimen or Exempt Animal Specimen Packaging**

**NOTE**: The shipper and consignee address label can be placed on top of the box, if there is not enough space available on one side. UN hazard labels should not overlap one another. A cylinder or biobag can be used as the secondary container.



# Exempt Human Specimen or Exempt Animal Substance Packaging with Dry Ice Styrofoam cooler/ secondary container Dry Ice Class 9 label UN1845 and net weight in kg

This job aid is a component of the free, on-demand CDC training course "Packing and Shipping Dangerous Goods: What the Laboratory Staff Must Know." Find the course at <u>https://www.cdc.gov/labtraining.</u>